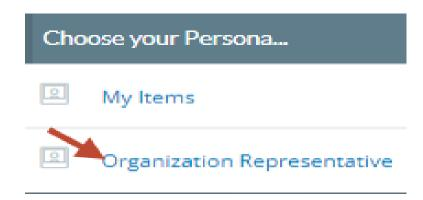
Standards and Engineering Services CA Connect Cancellation



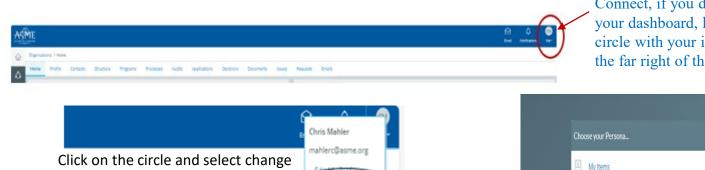
Upon CA Connect login, please select "Organizational Representative."

This selection will direct you to the Company Dashboard, which provides you with all related Company events and activities pertaining to application for certification.





If you do not see your dashboard, you may be in the wrong persona.



Change My Persona

A/N FAB-150977 Submitted After logging into CA Connect, if you do not see your dashboard, locate the circle with your initials on the far right of the screen

Organizational Rep

Select Organizational Rep and this will bring you top your dashboard



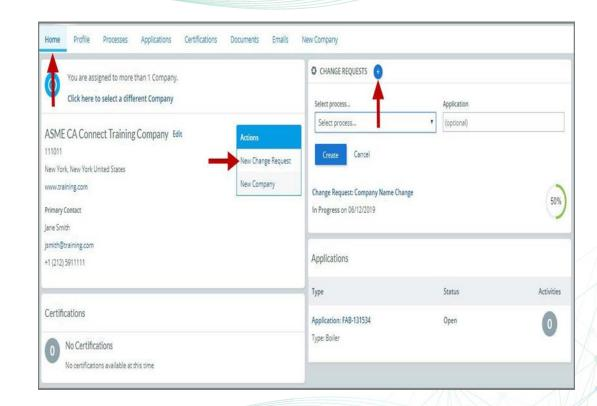
my persona

To the right of the **Company Dashboard Home** page is a section for **Change Requests**.

This is where you can apply for a change request.

To begin a new Change Request,

1. From the Company
Dashboard Home Page, you
can select either the New
Change Request link
displayed under the Actions
box or the Change Requests
blue (+) circle icon to submit
a change request.





- 2. The following is a list of change requests you can apply. The steps and information required to complete the submission of any of the change requests ls provided in this User Guide. To be directed to the details relating to a specific change request, click on the assigned link below.
 - Additional Building
 - Additional Stamps
 - AIA Change
 - Cancellation
 - Company Location Change
 Company Name and Location Change
 Company Name Change
 Contact Change

 - Extension RequestFinancial Information Change

 - Other Change Request
 Postal Re-Designation Change
 Scope Change

 - Temporary Shop Request

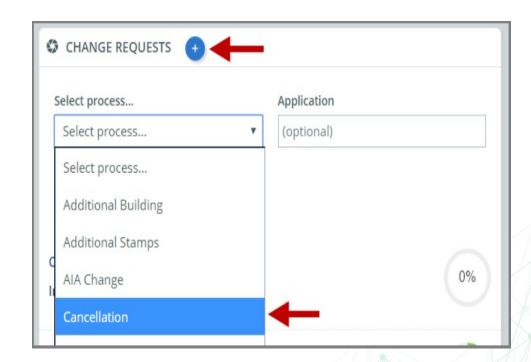
This session will focus on Cancellation



Cancellation

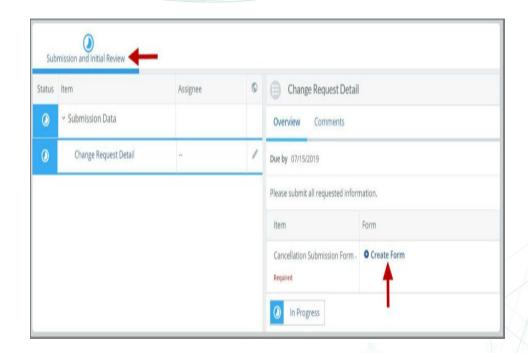
To cancel a scheduled review, select the Cancellation change request process.

- 1. Click the Change Request blue (+) icon.
- 2. Under Select Process, click the down arrow icon to display a selection list for the change request.
- 3. Scroll through change request list and select **Cancellation**.
- 4. Click Create.





5. The system will direct you to the **Processes** page. Under the **Submission and Initial Review** section of the page, select the **Create Form** link.





- 6. A form is displayed for you to enter the details relating to the Cancellation change request you are applying for. Whether the change request is for a cancellation or to reschedule for a later date
 - Whether the request is for cancellation or rescheduling to a later date (postponement)

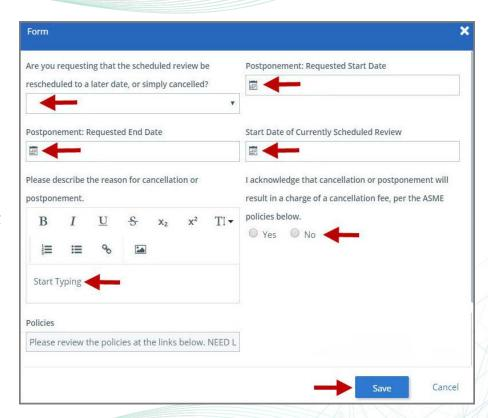
• If postponement, enter the requested **Start**

- If postponement, enter the requested **End** date
- Enter the **Start date** of currently scheduled review

• Enter the **Reason** for cancellation or postponement

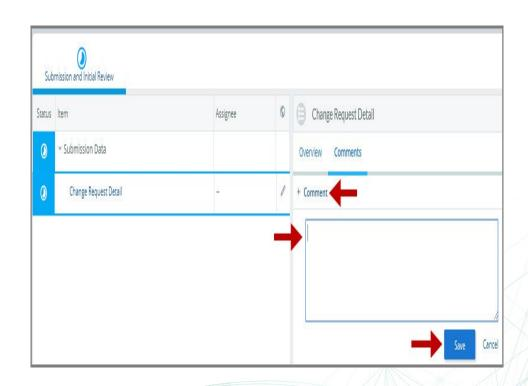
Confirm Acknowledgement of cancellation fee policy

7. When done, click **Save** to continue.





- 8. You will be directed back to the previous page where the information you entered on the form is displayed.
- **9. Optional**: If you want to enter a comment follow the steps below. Otherwise, skip this step.
 - a. Select the **Comments** link.
 - b. Click the **+Comment** link.
 - c. Enter the Comments in the text box provided.
 - d. When done, click **Save** to continue.





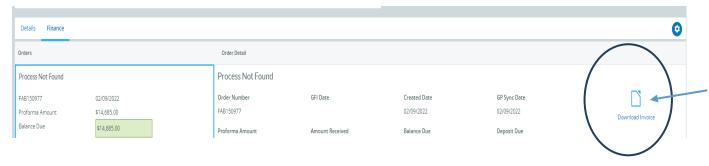
- 10. Initially the status of the change request will be **In Progress**. Once you complete entering all the required information for the change request,
 - Click the In Process blue half-moon icon.
 - Select Complete.



Locate your Invoice

In the middle of the application page will be two icon, "Details" & "Finance" – After they application is submitted, select Finance





Selecting the
"Download Invoice"
icon on the upper right
side the screen, will
download a copy of
your proforma invoice

Please Note – Your application is "<u>complete</u>" and your audit scheduled after all deposit fees are received.



Payment Options and Instructions

Acceptable methods are:

- » Wire Transfer/ACH Payments
- » Credit Card All credit card processing forms must be submitted either by fax to the number listed on the form itself or to our accounting team's secure share folder. Both methods submit the credit card information directly to our accounting team and ensure that no unauthorized personal can view your credit card information. Credit Card form and download site are at https://www.asme.org/certification-accreditation/asme-certification-process/price-guide

Please DO NOT submit any financial information by email. All credit card forms received by email will be deleted upon receipt without being opened in accordance with our protocol on customer financial security.



Resources

Downloadable Resources can be found on:

https://www.asme.org/certification-accreditation/resources-and-events/downloadable-resources

General Downloads Notices

- Conduct
- Due Process
- Notice on Requests for Certificate Extensions
- Notice on Use of Electronic Version of the Boiler Pressure Vessel Code by Certificate Holders
- Policy on the Use of the Certification Mark in Advertising
- How to Change Primary Contact Information
- CA-1 2022



https://www.asme.org/certification-accreditation/resources-and-events/downloadable-resources

General Downloads Forms

- Accreditation and Certification Agreement Form
- Criteria for Reapplication of a Certification Mark
- Nuclear Component Supplemental Application Form
- Nuclear Material Organization Supplemental Application Form
- Form G Supplemental application form for the Authorized Inspection Agency Accreditation Program
- Form P Supplemental application form for the Bioprocessing Equipment Certification Program
- Form Q Supplemental application form for the Nuclear Quality Assurance Certification Program
- Form R Supplemental application form for the Reinforced Thermoset Plastic Certification Program
- Form V Supplemental Application for Quality Program System

Boiler and Pressure Vessel (BPV) Certification Forms

- BPV "General" Checklist
- BPV "Cast Boilers" Checklist
- BPV "Pressure Relief Devices" Checklist
- BPV "RP" Checklist
- BPV Product Certification Program Informational Handbook (New Applicants and Renewals)
- Process to Request Name Change on Certificate(s)
- BPV Certificate Scopes
- Notice Concerning National Board "R" Stamp
- Procedure For Adding Additional Building Location To Current Certificate
- Temporary Location Used by Certificate Holders
- Expedited Joint Reviews for the Boiler and Pressure Vessel Certification Program for Reviews Conducted by ASME Only



https://www.asme.org/certification-accreditation/resources-and-events/downloadable-resources

Data Report Forms

- Bioprocessing Equipment (BPE) Certification Forms
- BPE Application Information and Procedures
- BPE Quality Management System Checklist
- Form P Supplemental application form for the Bioprocessing Equipment Certification Program.

Nuclear Component Certification Forms

- Material Organization Checklist
- Nuclear Component Application and Price Information
- Nuclear Component Checklist
- Nuclear Owner's Application and Price Information
- Nuclear Owner's Checklist
- Polyethylene Material Organization Checklist
- Nuclear Component Pre-survey Questionnaire
- Procedure for Renewal of Nuclear Owner's Certificates
- Nuclear Component Supplemental Application Form.



https://www.asme.org/certification-accreditation/resources-and-events/downloadable-resources

Nuclear Quality Assurance Certification Forms and Resources

- Nuclear Quality Assurance (NQA) Application Information and Price
- Nuclear Quality Assurance (NQA) Checklist
- Requirements for ASME Nuclear Quality Assurance (NQA) Certification
- Notice on Nuclear Quality Assurance (NQA) Program Certificate Scope Statements
- Form Q Supplemental application form for the Nuclear Quality Assurance Certification Program.

Nuclear Certification Additional Information

- Applicant Information Handbook
- Notice on Nuclear Scope Statements
- Procedure for Name Change on Nuclear Component Certificate

Nuclear Material Organization Certification Forms

- Material Organization Application and Price Information
- Guide for Quality System Certificate/Material Organization
- Guide for Polyethylene Material Organization
- Material Organization Pre-survey Questionnaire
- Nuclear Material Organization Supplemental Application Form



https://www.asme.org/certification-accreditation/resources-and-events/downloadable-resources

Reinforced Thermoset Plastic (RTP) Corrosion-Resistant Equipment Forms

- RTP Application and Price Information
- RTP Checklist
- Form R Supplemental application form for the Reinforced Thermoset Plastic Certification Program.

Authorized Inspection Agency (AIA) Forms and Resources

- AIA Application and Price Information
- AIA Checklist
- List of Authorized Inspection Agencies (AIAs)
- QAI Interpretations
- Form G Supplemental application form for the Authorized Inspection Agency Accreditation Programs

Pressure Relief Device (PRD) Testing Lab Forms and Resources

- PRD Application and Price Information
- PRD Checklist



If you have any issue or questions, please contact us at your convenience.

ca@asme.org

